Search for GRB counterparts using the ARGO-YBJ experiment in shower mode

S.Z Chen ¹, H.H He, Z Cao, F.R Zhu, X.X Li on behalf of ARGO-YBJ collaboration

Key Lab. of Particle Astrophysics, Institute of High Energy Physics, CAS, Beijing 100049, China

Abstract. In this paper, the effective area of the ARGO-YBJ experiment to detect the gamma rays with energy range from 10 GeV to 1 TeV for different incident zenith angles (0,10,20,30,40 degrees) is given respectively. The optimal event selections to search for GRB counterparts with different cutoff energy models (Ecut = 100 GeV and 1 TeV) are studied. Using these selections and their corresponding angular resolutions the searches are done within two hours around the GRB trigger time via different time windows. Finally, the result for the 20 GRBs in the field of view of ARGO between July 2006 and July 2008 is presented, and the fluence upper limit for each GRB is set at 99% confidence level.

Keywords: GRB, gamma-ray, EAS, cosmic ray **PACS:** 98.70.Rz, 95.85.Pw, 96.40.Pq, 95.85.Ry

INTRODUCTION

Gamma-ray bursts (GRBs) are short-lived bursts of gamma-ray photons. They are known to be isotropic with a non-thermal origin and divided into two classes(long and short). EGRET detected seven GRBs with photon energy ranging from 100MeV to 18 GeV during both the prompt and afterglow phases[1, 2], and no high energy cutoff was measured. Very high energy (VHE) emission up to TeV is predicted by several models during prompt and afterglow phases [3]. This can occur as a result of electron self-IC emission from the internal shock or the external forward/reverse shock. No conclusive detection was reported by previous searches for VHE emission from GRBs , with some positive evidences by Tibet $AS\gamma$ [4], Milagrito [5], HEGRA AIROBICC [6] and GRAND [7]. The Cerenkov detector MAGIC gave a very low upper limit between 85-1000GeV [8].

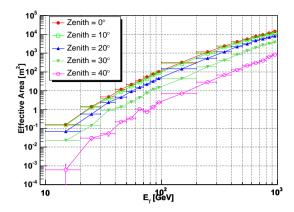
The ARGO-YBJ experiment [9], a collaboration among Italian and Chinese institutes, is located in Tibet, China. Its high altitude (4300m a.s.l.) and full coverage of Resistive Plate Chambers (RPCs) over $5600m^2$ enable the study of the high energy end of GRBs with an energy threshold as low as few hundreds of GeV. With the large field of view ($\sim 2sr$) and high duty cycle (> 90%), the ARGO-YBJ experiment is one of the best satellite follow-up apparatuses.

SIMULATION AND DATA ANALYSIS

The effective area of the ARO-YBJ experiment for detecting gamma rays is studied by a full Monte Carlo simulation with CORSIKA6.502 and ARGOG-V144 (ARGO-YBJ simulation code) [10]. Five typical zenith angles ($\theta = 0^{\circ}$, 10° , 20° , 30° , 40°) are considered in the simulation. The average effective area over different energy ranges (spectrum index -2.0) as a function of zenith angle θ could be well fitted with a function $A_0 \cos^n \theta$, with n = 14.26, 10.56 respectively, and consequently the effective area at any zenith angle could be obtained. At $\theta = 20^{\circ}$ and starting from E=10GeV, the effective area of the ARGO-YBJ experiment is about $3m^2$ if the GRB cutoff energy Ecut is 100GeV, while it reaches $100m^2$ when Ecut=1000GeV (see Fig.1).

In the ARGO-YBJ experiment, the event hit multiplicity N_{hit} corresponds to the primary energy. If a GRB Ecut is assumed, limiting N_{hit} in the data analysis can greatly reject cosmic ray background which cannot be discriminated from gamma at low energies in the ARGO-YBJ experiment. On the other hand the larger N_{hit} , the better the angular resolution. Assuming two different GRB Ecuts (100GeV and 1000GeV), the optimal N_{hit} range and angular window

¹ Speaker: S.Z Chen, chensz@ihep.ac.cn



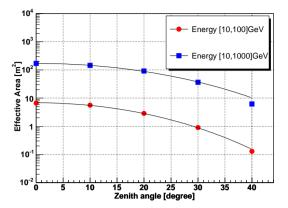


FIGURE 1. Left: Effective area of ARGO for gamma rays as a function of energy for five different zenith angles. Right: The average effective area in different energy range as a function of zenith angles. The lines are the fitting result using function $A_0 \cos^n \theta$.

TABLE 1. List of N_{hit} range and the angular window size.

Ecut	N_{hit}	\$\phi_{70}
100GeV	20-60	3.8°
1000GeV	20-500	2.6°

size to be used in the data analysis are further studied by MC simulation with the results shown in Table.1. These parameters are not sensitive to the GRB spectrum index.

During the data analysis, events are selected by the N_{hit} according to Table.1. An angular window surrounding the candidate GRB with an open angle in Table.1 is taken as the on-source one, in which the number of background events is estimated over two hours around the GRB trigger time using the "direct integral method" [11]. The left of Fig.2 shows the event rates of background detected in two different data selection conditions as a function of the incident zenith angle. Combining this result and MC simulation above, the 5σ sensitivities to detect the GRBs with different durations T_{win} and different incident zenith angles in two energy range [10,100] GeV and [10,1000] GeV are estimated and shown in the right of Fig.2. The sensitivity for GRBs with duration 20s at $\theta = 20^{\circ}$ is $10^{-5} erg/cm^2$ in the energy range [10,1000]GeV, and this is comparable with the fluence in keV band detected by satellite. The GRB counterpart is first searched in the T90 time, after that, an extended search is performed in different time intervals 1s, 6s, 12s, 24s, 48s and 96s with running step 1s, 2s, 3s, 6s,12s and 24s respectively over a period of two hours around the GRB trigger time.

RESULT AND DISCUSSION

The data used in this work was collected in the period from July 2006 to July 2008, during which the DAQ was stopped from July 2007 to November 2007 for detector maintenance. 20 GRBs detected by satellites were within the FOV of ARGO-YBJ during the live time. Analysis result shows no significant excess for any of them. The fluence upper limits of VHE emission in the GRB T90 time window at 99% C.L. are estimated by means of the Helene method [12] assuming a power-law spectrum index alpha=-2. In order to obtain a more realistic upper limit for the origin field of GRB, the optical depths predicted in [13](line P0.55) are used to remove the effect due to the absorption of the extragalactic background light (EBL). The upper limits for the 5 GRBs with redshift information have been corrected, and the results are listed in Table 2. For the other 15 GRBs listed in Table 2 haven't redshift information, the correction for [10,100]GeV could be ignored, but correction factors for [10,100]GeV are 1.36, 1.75, 5.10 and 7.98 when redshifts are 0.05, 0.1, 0.5 and 1.0 assuming the zenith angle 20°. For comparison, the fluence in the keV band measured by satellite is also given in Table 2. There is no data during some GRBs T90 time, but with data in the extend search phase, so they are listed here without upper limits. As an example, Fig.3 shows the comparison between the

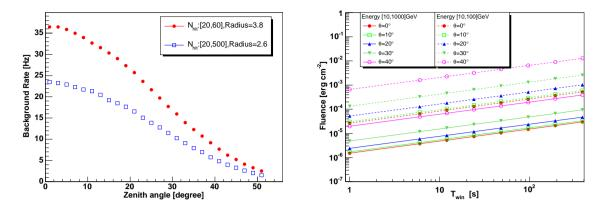


FIGURE 2. Left: The background rate detected in two different data selection conditions as a function of the incident zenith angle. Right: The 5σ sensitivity as a function of GRB duration T_{win} in two energy range [10, 100]GeV and [10, 1000]GeV for different incident zenith angles.

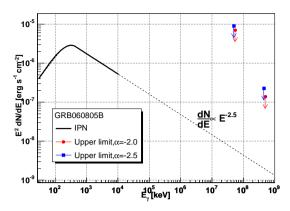
TABLE 2. List of GRBs in FOV ($\theta < 45^{\circ}$) of ARGO and 99% C.L. fluence upper limit

GRB	Instr.	redshift	T90	heta deg	keV fluence erg * cm ⁻²	10-100GeV erg * cm ⁻²	10-1000GeV $erg*cm^{-2}$
060714	Swift	2.71	115	42.8	2.9E-6 (15-150)	5.63E-3	2.24E-3
060717	Swift		3	7.4	6.5E-8 (15-150)		
060801	Swift		0.5	16.8	8.0E-8 (15-150)		
060805B	IPN		8	29.1	1.1E-4 (30-10000)	1.29E-4	5.08E-6
060807	Swift		43.3	12.4	8.5E-7 (15-150)	7.32E-5	4.23E-6
060927	Swift	5.47	22.6	31.6	1.2E-6 (15-150)	6.21E-4	3.04E-4
061028	Swift		106	42.5	9.7E-7 (15-150)	6.23E-3	1.08E-4
061110A	Swift	0.76	41	37.3	1.1E-6 (15-150)	1.18E-3	1.74E-4
061122	Integral		18	33.5	2.3E-5 (20-2000)	4.27E-4	8.45E-6
070201	ĪPN		0.15	20.6	2.0E-5 (20-2000)		
070219	Swift		17	39.3	3.2E-7 (15-150)		
070306	Swift	1.50	210	19.9	5.5E-6 (15-150)	3.53E-4	1.37E-4
070531	Swift		44	44.3	1.1E-6 (15-150)	3.09E-3	7.82E-5
070615	Integral		30	37.6		1.42E-3	3.93E-5
071112C	Swift	0.82	15	22.1	3.0E-6 (15-150)	1.81E-4	5.77E-5
080207	Swift		293	27.7	6.3E-6 (15-150)	6.78E-4	2.84E-5
080328	Swift		90.6	37.2	9.4E-6 (15-150)	1.60E-3	4.79E-5
080515	Swift		21	43.2	2.0E-6(15-150)	2.79E-3	6.57E-5
080613B	Swift		105	39.2	5.8E-6(15-150)	2.49E-3	7.32E-5
080727C	Swift	•••	79.7	34.5	5.3E-6(15-150)	8.15E-4	3.18E-5

upper limits and the simple extrapolation from the measurement in keV band, with the upper limit for GRB060805B is also calculated with assuming $\alpha = -2.5$.

It is known that the GRB spectra have a break at energy E_0 , which distributes between 100keV and 1 MeV, and the average index α before the break is ~ -1 and the index β beyond the break is ~ -2.3 . But due to the energy band limitation, many of Swift GRBs measurements are without break information. So if a simple extrapolation with assuming $E_0 = 150 \text{keV}$ and $\beta = -2$ is used, the upper limits for [10,1000]GeV derived by this work are lower (see Fig.3). If this extrapolation is more soft like $\beta = -2.3$, the upper limit would be higher, but this limit would be still useful in constraining GRB models when a double-peak shape extending into the VHE band is expected.

In conclusion, we have searched the counterparts, prompt, delayed and prior GeV-TeV emission, of 20 GRBs in the FOV of ARGO in about two years of effective operation. Although no significant excess is found, the upper limits are still useful to constrain GRB models in VHE emission. Up to now, our knowledge about the VHE emission from GRBs is still very limited, especially the existence of the VHE emission in GRB is still an open question. Thanks to



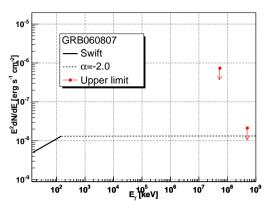


FIGURE 3. Upper limits got by ARGO and the simple extrapolations of GRB spectrums got by satellite. The upper limit for GRB060805B is also calculated assuming $\alpha = -2.5$.

the successful launch of GLAST, our understanding of GRB VHE emission would be greatly improved in the future.

ACKNOWLEDGEMENTS

This work is supported in China by NSFC(10120130794), the Chinese Ministry of Science and Technology, the Chinese Academy of Sciences, the Key Laboratory of Particle Astrophysics, CAS, and in Italy by the Istituto Nazionale di Fisica Nucleare (INFN).

REFERENCES

- 1. Hurley, et al. Nature 372, 652 (1994).
- 2. Gonzalez, et al. Nature 424, 749 (2003).
- 3. P. Meszaros, Rep. Prog. Phys. 69, 2259 (2006).
- 4. Amenomori, M. et al. A.A. 311, 919 (1996).
- 5. Atkins, R. et al. APJ 533, L119 (2000).
- 6. Padilla, L. et al.A.A. 337, 43 (1998).
- 7. Poirier, J. et al. Phys. Rev. D 67, 042001 (2003).
- 8. Albert, J. et al. APJ 641, L9 (2006).
- 9. Aielli, G. et al. Nucl. Instr. and Meth. A 562, 92 (2006).
- 10. D. Martello et al. ARGO Detector with GEANT3 package, 2000.
- 11. Fleysher, R. et al. APJ 603, 355 (2004).
- 12. Helene, O. et al. Nucl. Instr. Meth. 212, 319 (1983).
- 13. Aharonian, F. et al. Nature 440,1018 (2006).